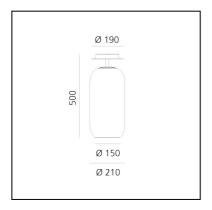
Gople Ceiling - Black/Blue

BIG - Bjarke Ingels Group



IP20 🖶 🌃 C 🗧



LUMINAIRE

Watt: 17W

- Delivered lumen output: 1176lm

- Efficiency: **59%**

- Efficacy: **69.18lm/W**

- CRI: **80**

DESCRIPTION

Gople's elementary shape enhances the beauty of the handmade blown glass. The white version is made following an age-old Venetian technique that fuses white glass with crystal, combining them both during blowing and thus making each piece unique.

The blue, copper, bronze and silver versions are made using an innovative and sustainable metal vacuum deposition process, PVD (Physical Vapour Deposition), absolutely the cleanest coating technology for the type of metal used and because all emissions are abated, in particular those into the atmosphere of sulphuric acid and cyanides produced by galvanic processes.

Gople Lamp RWB calibrates its emissions on the values of PPFD (Photosynthetic Photon Flux Density), necessary for plants in two phases in which the supply of the correct light is crucial: the growth phase is accompanied by blue radiation, with a wavelength of 425 – 450 nm, and the flowering phase by red radiation, between 575 – 625 nm. Gople combines direct and controlled RWB emission with indirect, diffused white light that can be controlled separately.

FEATURES

- Product Code: **1413350A**

Colour: Black/BlueInstallation: Ceiling

- Material: Blown glass, aluminium

Series: Design CollectionEnvironment: Indoor

- design by: BIG - Bjarke Ingels Group

DIMENSIONS

Height: 500 mmDiameter: 210 mmBase Diameter: 190 mm

SOURCES NOT INCLUDED

- Category: **LED RETROFIT**

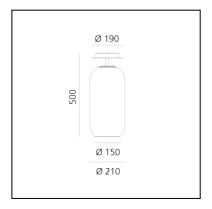


Gople Ceiling - Black/Bronze

BIG - Bjarke Ingels Group



IP20 🖶 🏽 C 🗧



LUMINAIRE

- Watt: **17W**

- Delivered lumen output: 903lm

- Efficiency: **46%**

- Efficacy: **53.11lm/W**

- CRI: **80**

DESCRIPTION

Gople's elementary shape enhances the beauty of the handmade blown glass. The white version is made following an age-old Venetian technique that fuses white glass with crystal, combining them both during blowing and thus making each piece unique.

The blue, copper, bronze and silver versions are made using an innovative and sustainable metal vacuum deposition process, PVD (Physical Vapour Deposition), absolutely the cleanest coating technology for the type of metal used and because all emissions are abated, in particular those into the atmosphere of sulphuric acid and cyanides produced by galvanic processes.

Gople Lamp RWB calibrates its emissions on the values of PPFD (Photosynthetic Photon Flux Density), necessary for plants in two phases in which the supply of the correct light is crucial: the growth phase is accompanied by blue radiation, with a wavelength of 425 – 450 nm, and the flowering phase by red radiation, between 575 – 625 nm. Gople combines direct and controlled RWB emission with indirect, diffused white light that can be controlled separately.

FEATURES

Product Code: 1413360AColour: Black/BronzeInstallation: Ceiling

- Material: Blown glass, aluminium

Series: Design CollectionEnvironment: Indoor

- design by: BIG - Bjarke Ingels Group

DIMENSIONS

Height: 500 mmDiameter: 210 mmBase Diameter: 190 mm

SOURCES NOT INCLUDED

- Category: **LED RETROFIT**




Gople Ceiling - Black/Copper

BIG - Bjarke Ingels Group



IP20 🖶 🏽 C 🗧



LUMINAIRE

- Watt: **17W**

- Delivered lumen output: 903lm

- Efficiency: 46%

- Efficacy: **53.11lm/W**

- CRI: **80**

Notes

DESCRIPTION

Gople's elementary shape enhances the beauty of the handmade blown glass. The white version is made following an age-old Venetian technique that fuses white glass with crystal, combining them both during blowing and thus making each piece unique.

The blue, copper, bronze and silver versions are made using an innovative and sustainable metal vacuum deposition process, PVD (Physical Vapour Deposition), absolutely the cleanest coating technology for the type of metal used and because all emissions are abated, in particular those into the atmosphere of sulphuric acid and cyanides produced by galvanic processes.

Gople Lamp RWB calibrates its emissions on the values of PPFD (Photosynthetic Photon Flux Density), necessary for plants in two phases in which the supply of the correct light is crucial: the growth phase is accompanied by blue radiation, with a wavelength of 425 – 450 nm, and the flowering phase by red radiation, between 575 – 625 nm. Gople combines direct and controlled RWB emission with indirect, diffused white light that can be controlled separately.

FEATURES

Product Code: 1413340AColour: Black/CopperInstallation: Ceiling

- Material: Blown glass, aluminium

Series: Design CollectionEnvironment: Indoor

- design by: BIG - Bjarke Ingels Group

DIMENSIONS

Height: 500 mmDiameter: 210 mmBase Diameter: 190 mm

SOURCES NOT INCLUDED

- Category: **LED RETROFIT**

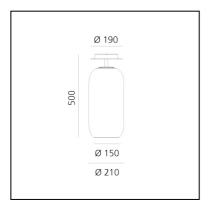


Gople Ceiling - Blue

BIG - Bjarke Ingels Group



IP20 🖶 🌃 C 🗧



LUMINAIRE

- Watt: **17W**

- Delivered lumen output: 1176lm

- Efficiency: **59%**

- Efficacy: 69.18lm/W

- CRI: **80**

DESCRIPTION

Gople's elementary shape enhances the beauty of the handmade blown glass. The white version is made following an age-old Venetian technique that fuses white glass with crystal, combining them both during blowing and thus making each piece unique.

The blue, copper, bronze and silver versions are made using an innovative and sustainable metal vacuum deposition process, PVD (Physical Vapour Deposition), absolutely the cleanest coating technology for the type of metal used and because all emissions are abated, in particular those into the atmosphere of sulphuric acid and cyanides produced by galvanic processes.

Gople Lamp RWB calibrates its emissions on the values of PPFD (Photosynthetic Photon Flux Density), necessary for plants in two phases in which the supply of the correct light is crucial: the growth phase is accompanied by blue radiation, with a wavelength of 425 – 450 nm, and the flowering phase by red radiation, between 575 – 625 nm. Gople combines direct and controlled RWB emission with indirect, diffused white light that can be controlled separately.

FEATURES

- Product Code: **1413050A**

- Colour: Blue

- Installation: Ceiling

- Material: Blown glass, aluminium

- Series: **Design Collection**

- Environment: Indoor

- design by: BIG - Bjarke Ingels Group

DIMENSIONS

- Height: **500 mm** - Diameter: **210 mm**

- Base Diameter: 190 mm

SOURCES NOT INCLUDED

- Category: **LED RETROFIT**




Gople Ceiling - Bronze

BIG - Bjarke Ingels Group



IP20 🖶 🌃 C 🗧



LUMINAIRE

- Watt: **17W**

- Delivered lumen output: 903lm

– Efficiency: **46%**

- Efficacy: **53.11lm/W**

- CRI: **80**

DESCRIPTION

Gople's elementary shape enhances the beauty of the handmade blown glass. The white version is made following an age-old Venetian technique that fuses white glass with crystal, combining them both during blowing and thus making each piece unique.

The blue, copper, bronze and silver versions are made using an innovative and sustainable metal vacuum deposition process, PVD (Physical Vapour Deposition), absolutely the cleanest coating technology for the type of metal used and because all emissions are abated, in particular those into the atmosphere of sulphuric acid and cyanides produced by galvanic processes.

Gople Lamp RWB calibrates its emissions on the values of PPFD (Photosynthetic Photon Flux Density), necessary for plants in two phases in which the supply of the correct light is crucial: the growth phase is accompanied by blue radiation, with a wavelength of 425 – 450 nm, and the flowering phase by red radiation, between 575 – 625 nm. Gople combines direct and controlled RWB emission with indirect, diffused white light that can be controlled separately.

FEATURES

- Product Code: **1413060A**

Colour: BronzeInstallation: Ceiling

- Material: Blown glass, aluminium

Series: Design CollectionEnvironment: Indoor

- design by: BIG - Bjarke Ingels Group

DIMENSIONS

Height: 500 mmDiameter: 210 mmBase Diameter: 190 mm

SOURCES NOT INCLUDED

- Category: **LED RETROFIT**

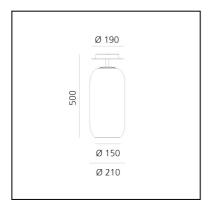


Gople Ceiling - Copper

BIG - Bjarke Ingels Group



IP20 🖶 🌃 C 🗧



LUMINAIRE

- Watt: **17W**

- Delivered lumen output: 903lm

– Efficiency: **46%**

- Efficacy: **53.11lm/W**

- CRI: **80**

Notes

DESCRIPTION

Gople's elementary shape enhances the beauty of the handmade blown glass. The white version is made following an age-old Venetian technique that fuses white glass with crystal, combining them both during blowing and thus making each piece unique.

The blue, copper, bronze and silver versions are made using an innovative and sustainable metal vacuum deposition process, PVD (Physical Vapour Deposition), absolutely the cleanest coating technology for the type of metal used and because all emissions are abated, in particular those into the atmosphere of sulphuric acid and cyanides produced by galvanic processes.

Gople Lamp RWB calibrates its emissions on the values of PPFD (Photosynthetic Photon Flux Density), necessary for plants in two phases in which the supply of the correct light is crucial: the growth phase is accompanied by blue radiation, with a wavelength of 425 – 450 nm, and the flowering phase by red radiation, between 575 – 625 nm. Gople combines direct and controlled RWB emission with indirect, diffused white light that can be controlled separately.

FEATURES

- Product Code: **1413040A**

Colour: CopperInstallation: Ceiling

- Material: Blown glass, aluminium

Series: Design CollectionEnvironment: Indoor

- design by: BIG - Bjarke Ingels Group

DIMENSIONS

Height: 500 mmDiameter: 210 mmBase Diameter: 190 mm

SOURCES NOT INCLUDED

- Category: **LED RETROFIT**




Gople Ceiling - Silver

BIG - Bjarke Ingels Group



IP20 🖶 🌃 C 🗧



LUMINAIRE

- Watt: **17W**

- Delivered lumen output: 1176lm

- Efficiency: **59%**

- Efficacy: 69.18lm/W

- CRI: **80**

DESCRIPTION

Gople's elementary shape enhances the beauty of the handmade blown glass. The white version is made following an age-old Venetian technique that fuses white glass with crystal, combining them both during blowing and thus making each piece unique.

The blue, copper, bronze and silver versions are made using an innovative and sustainable metal vacuum deposition process, PVD (Physical Vapour Deposition), absolutely the cleanest coating technology for the type of metal used and because all emissions are abated, in particular those into the atmosphere of sulphuric acid and cyanides produced by galvanic processes.

Gople Lamp RWB calibrates its emissions on the values of PPFD (Photosynthetic Photon Flux Density), necessary for plants in two phases in which the supply of the correct light is crucial: the growth phase is accompanied by blue radiation, with a wavelength of 425 – 450 nm, and the flowering phase by red radiation, between 575 – 625 nm. Gople combines direct and controlled RWB emission with indirect, diffused white light that can be controlled separately.

FEATURES

- Product Code: **1413010A**

Colour: SilverInstallation: Ceiling

- Material: Blown glass, aluminium

Series: Design CollectionEnvironment: Indoor

- design by: BIG - Bjarke Ingels Group

DIMENSIONS

Height: 500 mmDiameter: 210 mmBase Diameter: 190 mm

SOURCES NOT INCLUDED

- Category: **LED RETROFIT**




Gople Ceiling - White

BIG - Bjarke Ingels Group







LUMINAIRE

Watt: 17W

- Delivered lumen output: 1686lm

- Efficiency: **85%**

- Efficacy: **99.19lm/W**

- CRI: **80**

DESCRIPTION

Gople's elementary shape enhances the beauty of the handmade blown glass. The white version is made following an age-old Venetian technique that fuses white glass with crystal, combining them both during blowing and thus making each piece unique.

The blue, copper, bronze and silver versions are made using an innovative and sustainable metal vacuum deposition process, PVD (Physical Vapour Deposition), absolutely the cleanest coating technology for the type of metal used and because all emissions are abated, in particular those into the atmosphere of sulphuric acid and cyanides produced by galvanic processes.

Gople Lamp RWB calibrates its emissions on the values of PPFD (Photosynthetic Photon Flux Density), necessary for plants in two phases in which the supply of the correct light is crucial: the growth phase is accompanied by blue radiation, with a wavelength of 425 – 450 nm, and the flowering phase by red radiation, between 575 – 625 nm. Gople combines direct and controlled RWB emission with indirect, diffused white light that can be controlled separately.

FEATURES

- Product Code: **1413020A**

Colour: WhiteInstallation: Ceiling

- Material: Blown glass, aluminium

Series: Design CollectionEnvironment: Indoor

- design by: BIG - Bjarke Ingels Group

DIMENSIONS

Height: 500 mmDiameter: 210 mmBase Diameter: 190 mm

SOURCES NOT INCLUDED

- Category: **LED RETROFIT**




Gople Ceiling - White/White

BIG - Bjarke Ingels Group



IP20 🖶 🏽 C 🗧



LUMINAIRE

Watt: 17W

- Delivered lumen output: 1686lm

– Efficiency: **85%**

- Efficacy: **99.19lm/W**

- CRI: **80**

DESCRIPTION

Gople's elementary shape enhances the beauty of the handmade blown glass. The white version is made following an age-old Venetian technique that fuses white glass with crystal, combining them both during blowing and thus making each piece unique.

The blue, copper, bronze and silver versions are made using an innovative and sustainable metal vacuum deposition process, PVD (Physical Vapour Deposition), absolutely the cleanest coating technology for the type of metal used and because all emissions are abated, in particular those into the atmosphere of sulphuric acid and cyanides produced by galvanic processes.

Gople Lamp RWB calibrates its emissions on the values of PPFD (Photosynthetic Photon Flux Density), necessary for plants in two phases in which the supply of the correct light is crucial: the growth phase is accompanied by blue radiation, with a wavelength of 425 – 450 nm, and the flowering phase by red radiation, between 575 – 625 nm. Gople combines direct and controlled RWB emission with indirect, diffused white light that can be controlled separately.

FEATURES

Product Code: 1413220AColour: White/WhiteInstallation: Ceiling

- Material: Blown glass, aluminium

Series: Design CollectionEnvironment: Indoor

- design by: BIG - Bjarke Ingels Group

DIMENSIONS

Height: 500 mmDiameter: 210 mmBase Diameter: 190 mm

SOURCES NOT INCLUDED

- Category: **LED RETROFIT**

