
Project name: / Project type: /

TOLDBOD 290 WALL

The light is directed 100% downwards and the shade has a matt white painted interior emitting a soft, diffused, comfortable light. The fixture fulfills full cut-off criteria.





Rysensteen Gymnasium



Henne Mølle Å Badehotel

Toldbod 290 Wall

Product info

Environmental Product Specification

This product is compliant with the requirements contained in the European Directives, RoHS Directive 2011/65 and 2015/863. This product is designed so that 100% of the product can be disassembled and reused.

Information

The wall box and arm are painted in the same colour as the fixture head.

Mounting

Terminal block: $1x3x2.5 \text{ mm}^2$, LED: $1x5x2.5 \text{ mm}^2$. Cable entries: 2x rear entries and 2x bottom entries to Ø 10-14.5mm cable. Looping: Approved, max. $3x1.5 \text{mm}^2$.

Finish

Aluminium coloured with textured surface or black with textured surface, powder coated.

Materials

Fixture head: Die cast aluminium. Shield: Injection moulded clear polycarbonate. Wall box: Die cast aluminium. Arm: Extruded aluminium.

Sizes and weights

Width x Height x Length (mm) | 290 x 300 x 445 Max 6.4 kg

Class

IP44. IK08. Electric shock protection I w. ground.

Specification notes

Toldbod Ø220 is only available in 100W E27. Ø290 is only available for 27W LED, 1x26/32/42W TC-TEL and vap. lamps 13140 (50W HSE-I, 70W HSE-I, 150W E27.) The innovation of light sources is ongoing. Consequently we only inform about the max. wattages. On www.louispoulsen.com we update a list of recommendable light sources.

Light source

LED 3000K 20W Lumen: 1928

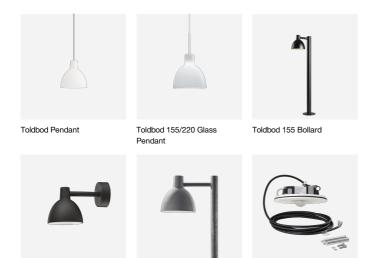
Information

The wall box and arm are painted in the same colour as the fixture head.



louis poulsen louispoulsen.com

Related products



Toldbod 290 Post

Product variants

Toldbod 155 Wall

Dimension	Colour	Light source	Lumen
Ø 290	Aluminium colour texture	LED 3000K 20W	1928
Toldbod 220 Wall	Black texture	LED 4000K 20W	1988

Toldbod 290 LED Upgrade Kit

louis poulsen louispoulsen.com

Product description

Based on a PH elliptical reflector makes the design as a harmonic bell. A straight wall arm mounted in a round wall box holds the fixture head. Is a member of a product family for both outdoor and indoor. Terse design Different colour variants.

Mounting

EU:

Terminal block: 1x3x2.5mm², LED: 1x5x2,5mm².

Cable entries: Ø 290: 2x rear entries and 2x bottom entries to Ø 10- 14.5mm cable. Ø 220: 3x rear entries and 2x knock outs in bottom to Ø 10-14.5mm cable. Looping: Approved, max. 3x1,5mm².

US:

Surface: Mounted directly to a recessed ballast box provided (MH) or mounted directly to finished surface over a recessed 4" octagonal junction box (INC).

Light description

The fixture emits symmetrical light directed 100% downwards. The white painted matt inside of the shade causes a soft, diffuse, comfortable light. A lower diffuser gives a glow that makes it possible to recognize the shape. 0290/11.4": LED technology with more options of standard CCTs. 0290/11.4": Electronic dimmable driver.

Design

Louis Poulsen A/S

Material

Fixture head of die-cast aluminium.

Aluminium coloured with textured surface or black with textured surface, powder coated. The reflector part of the fixture head has a white painted interior.

Arm: Extruded aluminium.

Wall box: Die cast aluminium.

Diffuser/shield of injection moulded clear UV stabilized vandal resistant polycarbonate.

Ø290: Driver inside the fixture head.

Weight

Min: 6.408 kg Max: 6.425 kg

Dimensions

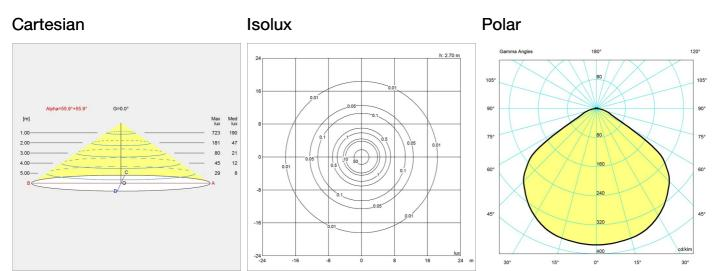
Ø 290

louis poulsen.com

Finish

Aluminium colour texture, Black texture

Light distribution diagrams



Spare parts & accessories

Product	variant number
Toldbod 290 diffuser	5747305050
Toldbod 220 Wall diffuser	5743590487

louis poulsen louispoulsen.com