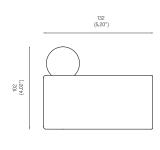


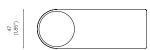
# WHITE PORCELAIN SERIES D2 WALL MOUNTED, 2017

Glazed porcelain body with opaline diffuser.

# ₽ CE

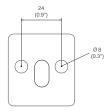
#### OVERALL DIMENSIONS





## BACKPLATE DIMENSIONS

Mounting screws not included 4mm countersunk screw recommended



# MATERIALS AND FINISHES



MA-WPS-D2 White Porcelain

#### BULB SPECIFICATIONS

G9 2W LED bulb 250lm / 2700K

### PRODUCT SPECIFICATIONS

Input voltage: 120V / 240V Maximum wattage: 5W 120V / 240V dimmable LED triac 120V version supplied with paintable junction

Due to the handmade nature of ceramic, dimensions may vary upwards of 3%.

#### CLEANING INSTRUCTIONS

Before cleaning, lighting fixtures must be turned off and unplugged from mains electricity. Whilst cleaning please take care and use the gloves provided.

Porcelain body: Use a lightly damp soft dust cloth and gently go over marks until clean. Dry it afterwards with a soft dust cloth. Make sure the product is completely dry before switching the electricity on.

Glass diffuser: Remove the glass diffuser from the product. Using a lightly damp cloth, clean only the outside of the sphere. Only put the glass sphere back on the product once it is fully dry.