PANZERI

Hilow

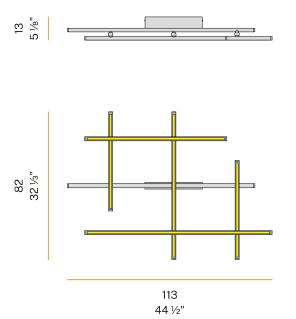
220-240V AC dimmable (DALI/Push DIM) P02801.115.0502

Data sheet

CODE	P02801.115.0502
SYSTEM POWER CONSUMPTION	78W
EFFICACY	59lm/W
LIGHT SOURCE	LED
LIGHT SOURCE LIFETIME	L70 (B10) 60.000h
COLOUR TEMPERATURE	2700K Ra>90
LIGHT DISTRIBUTION	diffused
POWER SUPPLY	220-240V AC
FREQUENCY	50/60Hz
ELECTRICAL CONFIGURATION	dimmable (DALI/Push DIM)
DRIVER	integrated included
NOMINAL LUMINOUS FLUX	8316lm
LUMEN OUTPUT	4602lm
EFFICIENCY	55.3%
WEIGHT	2,97 Kg
PROTECTION DEGREE	IP20
COLOUR TOLLERANCES	SDCM 3
PACKING DIMENSIONS	87,0 x 118,0 x 14,0 cm

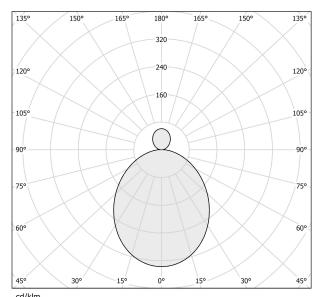


Technical drawing





white



<u>cd/klm</u> <u>C0 - C180</u> - - - C90 - C270



Ceiling lighting fixture for interiors, with direct and indirect light emission. Pickled sheet metal ceiling bracket in polyacrylic paint. Pickled sheet metal wall plate in polyacrylic paint. Extruded aluminium structure in white, mat black, bronze, mat brass or titanium polyacrylic paint. Joints in turned brass and die-cast aluminium in polyacrylic paint. Die-cast aluminium end caps in polyacrylic paint.

Extruded polycarbonate diffusers with opaline finish.

Panzeri.it - 11/05/2023 - Hilow - P02801.115.0502

PANZERI

Hilow

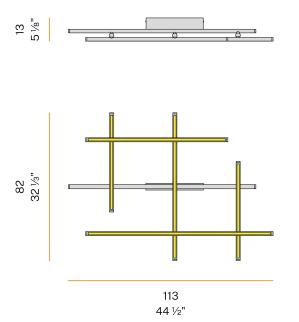
220-240V AC dimmable (DALI/Push DIM) P02901.115.0502

Data sheet

CODEP02901.115.0502SYSTEM POWER CONSUMPTION78WEFFICACY30.21lm/WLIGHT SOURCELEDLIGHT SOURCE LIFETIMEL70 (B10) 60.000hCOLOUR TEMPERATURE2700K Ra>90LIGHT DISTRIBUTIONdiffusedPOWER SUPPLY220-240V ACFREQUENCY50/60HzELECTRICAL CONFIGURATIONdimmable (DALL/Push DIM)DRIVERintegrated includedNOMINAL LUMINOUS FLUX8316ImLIMEN OUTPUT2356ImEFFICIENCY28.3%WEIGHT2.97 KgPROTECTION DEGREEIP20COLOUR TOLLERANCESSDCM 3PACKING DIMENSIONS87.0 x 118,0 x 14.0 cm		
EFFICACY30.211m/WLIGHT SOURCELEDLIGHT SOURCE LIFETIMEL70 (B10) 60.000hCOLOUR TEMPERATURE2700K Ra>90LIGHT DISTRIBUTIONdiffusedPOWER SUPPLY220-240V ACFREQUENCY50/60HzELECTRICAL CONFIGURATIONdimmable (DALI/Push DIM)DRIVERintegrated includedNOMINAL LUMINOUS FLUX8316lmLUMEN OUTPUT2356lmEFFICIENCY2.97 KgPROTECTION DEGREEIP20COLOUR TOLLERANCESSDCM 3	CODE	P02901.115.0502
LIGHT SOURCELEDLIGHT SOURCE LIFETIMEL70 (B10) 60.000hCOLOUR TEMPERATURE2700K Ra>90LIGHT DISTRIBUTIONdiffusedPOWER SUPPLY220-240V ACFREQUENCY50/60HzELECTRICAL CONFIGURATIONdimmable (DALI/Push DIM)DRIVERintegrated includedNOMINAL LUMINOUS FLUX8316ImLUMEN OUTPUT2356ImEFFICIENCY28.3%WEIGHT2.97 KgPROTECTION DEGREEIP20COLOUR TOLLERANCESSDCM 3	SYSTEM POWER CONSUMPTION	78W
LIGHT SOURCE LIFETIME LT0 (B10) 60.000h LIGHT SOURCE LIFETIME L70 (B10) 60.000h COLOUR TEMPERATURE 2700K Ra>90 LIGHT DISTRIBUTION diffused POWER SUPPLY 220-240V AC FREQUENCY 50/60Hz ELECTRICAL CONFIGURATION dimmable (DALI/Push DIM) DRIVER integrated included NOMINAL LUMINOUS FLUX 8316im LUMEN OUTPUT 2356lm EFFICIENCY 28.3% WEIGHT 2.97 Kg PROTECTION DEGREE IP20 COLOUR TOLLERANCES SDCM 3	EFFICACY	30.21lm/W
COLOUR TEMPERATURE2700K Ra>90LIGHT DISTRIBUTIONdiffusedPOWER SUPPLY220-240V ACFREQUENCY50/60HzELECTRICAL CONFIGURATIONdimmable (DALI/Push DIM)DRIVERintegrated includedNOMINAL LUMINOUS FLUX8316ImLUMEN OUTPUT2356ImEFFICIENCY28.3%WEIGHT2.97 KgPROTECTION DEGREEIP20COLOUR TOLLERANCESSDCM 3	LIGHT SOURCE	LED
LIGHT DISTRIBUTION diffused POWER SUPPLY 220-240V AC FREQUENCY 50/60Hz ELECTRICAL CONFIGURATION dimmable (DALI/Push DIM) DRIVER integrated included NOMINAL LUMINOUS FLUX 8316Im LUMEN OUTPUT 2356Im EFFICIENCY 28.3% WEIGHT 2.97 Kg PROTECTION DEGREE IP20 COLOUR TOLLERANCES SDCM 3	LIGHT SOURCE LIFETIME	L70 (B10) 60.000h
POWER SUPPLY 220-240V AC FREQUENCY 50/60Hz ELECTRICAL CONFIGURATION dimmable (DALI/Push DIM) DRIVER integrated included NOMINAL LUMINOUS FLUX 8316lm LUMEN OUTPUT 2356lm EFFICIENCY 28.3% WEIGHT 2.97 Kg PROTECTION DEGREE IP20 COLOUR TOLLERANCES SDCM 3	COLOUR TEMPERATURE	2700K Ra>90
FREQUENCY 50/60Hz ELECTRICAL CONFIGURATION dimmable (DALI/Push DIM) DRIVER integrated included NOMINAL LUMINOUS FLUX 8316lm LUMEN OUTPUT 2356lm EFFICIENCY 28.3% WEIGHT 2.97 Kg PROTECTION DEGREE IP20 COLOUR TOLLERANCES SDCM 3	LIGHT DISTRIBUTION	diffused
ELECTRICAL CONFIGURATION dimmable (DALI/Push DIM) DRIVER integrated included NOMINAL LUMINOUS FLUX 8316im LUMEN OUTPUT 2356im EFFICIENCY 28.3% WEIGHT 2.97 Kg PROTECTION DEGREE IP20 COLOUR TOLLERANCES SDCM 3	POWER SUPPLY	220-240V AC
DRIVER integrated included NOMINAL LUMINOUS FLUX 8316lm LUMEN OUTPUT 2356lm EFFICIENCY 28.3% WEIGHT 2,97 Kg PROTECTION DEGREE IP20 COLOUR TOLLERANCES SDCM 3	FREQUENCY	50/60Hz
NOMINAL LUMINOUS FLUX 8316im LUMEN OUTPUT 2356im EFFICIENCY 28.3% WEIGHT 2.97 Kg PROTECTION DEGREE IP20 COLOUR TOLLERANCES SDCM 3	ELECTRICAL CONFIGURATION	dimmable (DALI/Push DIM)
LUMEN OUTPUT 2356lm EFFICIENCY 28.3% WEIGHT 2.97 Kg PROTECTION DEGREE IP20 COLOUR TOLLERANCES SDCM 3	DRIVER	integrated included
EFFICIENCY 28.3% WEIGHT 2.97 Kg PROTECTION DEGREE IP20 COLOUR TOLLERANCES SDCM 3	NOMINAL LUMINOUS FLUX	8316lm
WEIGHT 2.97 Kg PROTECTION DEGREE IP20 COLOUR TOLLERANCES SDCM 3	LUMEN OUTPUT	2356lm
PROTECTION DEGREE IP20 COLOUR TOLLERANCES SDCM 3	EFFICIENCY	28.3%
COLOUR TOLLERANCES SDCM 3	WEIGHT	2,97 Kg
	PROTECTION DEGREE	IP20
PACKING DIMENSIONS 87,0 x 118,0 x 14,0 cm	COLOUR TOLLERANCES	SDCM 3
	PACKING DIMENSIONS	87,0 x 118,0 x 14,0 cm



Technical drawing

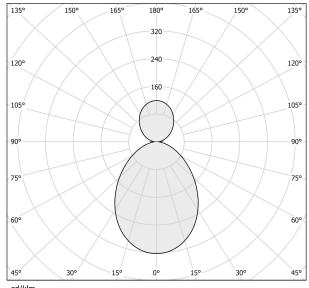




Ceiling lighting fixture for interiors, with direct and indirect light emission. Pickled sheet metal ceiling bracket in polyacrylic paint. Pickled sheet metal wall plate in polyacrylic paint. Extruded aluminium structure in white, mat black, bronze, mat brass or titanium polyacrylic paint. Joints in turned brass and die-cast aluminium in polyacrylic paint. Die-cast aluminium end caps in polyacrylic paint. Extruded polycarbonate diffusers with black finish for direct light emission and opaline finish for indirect light emission.

Polar diagram

white



<u>cd/klm</u> <u>C0 - C180</u> - - - C90 - C270