# Castore suspension 14 (E14)

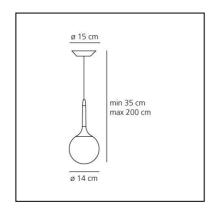
Michele De Lucchi Huub Ubbens



### DESCRIPTION

The spherical diffuser design is enhanced by a removablefitting and tapering luminous stem, that makes a sweet transition from the strong diffuser light to the blind lamp structure area. Ceiling rose and stem in thermoplastic resin, blown glass diffuser.





### LUMINAIRE

- Watt: **5W**
- Voltage: 220V-240V
- Delivered lumen output: 402Im
- Efficiency: 86%
- Efficacy: 80.46lm/W
- CRI: 80

### Notes

Adjustment of the luminous intensity only with dimmable bulbs.

### FEATURES

- Product Code: **1045110a**
- Colour: White
- Installation: Suspension
- Material: Blown glass, polycarbonate
- Series: Design Collection
- Environment: Indoor
- Area contract: Hospitality, Retail, Residential
- Emission: Diffused
- design by: Michele De Lucchi, Huub Ubbens

### DIMENSIONS

- Height: **300 mm**
- Diameter: **140 mm**
- Base Diameter: **150 mm**
- Max Height from ceiling: 2000 mm
- Glow Wire Test: 850°

- Category: LED RETROFIT
- Number: **1**
- Socket: **E14**



# Castore suspension 25

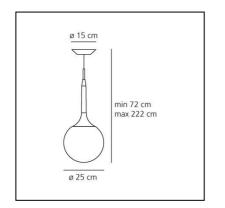
## Michele De Lucchi Huub Ubbens



### DESCRIPTION

The spherical diffuser design is enhanced by a removablefitting and tapering luminous stem, that makes a sweet transition from the strong diffuser light to the blind lamp structure area. Ceiling rose and stem in thermoplastic resin, blown glass diffuser.





### LUMINAIRE

- Watt: **13W**
- Voltage: 220V-240V
- Delivered lumen output: 1227Im
- Efficiency: **81%**
- Efficacy: 94.38lm/W
- CRI: **80**

### Notes

Adjustment of the luminous intensity only with dimmable bulbs.

### FEATURES

- Product Code: **1053010A**
- Colour: White
- Installation: Suspension
- Material: Blown glass, polycarbonate
- Series: Design Collection
- Environment: Indoor
- Area contract: Hospitality, Retail, Residential
- Emission: Diffused
- design by: Michele De Lucchi, Huub Ubbens

### DIMENSIONS

- Height: **720 mm**
- Diameter: **250 mm**
- Base Diameter: **150 mm**
- Max Height from ceiling: 2220 mm
- Glow Wire Test: 750°

- Category: LED RETROFIT
- Number: **1**
- Socket: **E27**



# Castore suspension 35

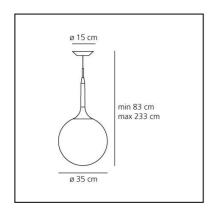
Michele De Lucchi Huub Ubbens



### DESCRIPTION

The spherical diffuser design is enhanced by a removablefitting and tapering luminous stem, that makes a sweet transition from the strong diffuser light to the blind lamp structure area. Ceiling rose and stem in thermoplastic resin, blown glass diffuser.





### LUMINAIRE

- Watt: **21W**
- Voltage: 220V-240V
- Delivered lumen output: 2077lm
- Efficiency: 85%
- Efficacy: 98.91lm/W
- CRI: 80

### Notes

Adjustment of the luminous intensity only with dimmable bulbs.

### FEATURES

- Product Code: **1052010A**
- Colour: White
- Installation: Suspension
- Material: Blown glass, polycarbonate
- Series: Design Collection
- Environment: Indoor
- Area contract: Hospitality, Retail, Residential
- Emission: Diffused
- design by: Michele De Lucchi, Huub Ubbens

### DIMENSIONS

- Height: 830 mm
- Diameter: **350 mm**
- Base Diameter: **150 mm**
- Max Height from ceiling: 2330 mm
- Glow Wire Test: 750°

- Category: LED RETROFIT
- Number: **1**
- Socket: **E27**

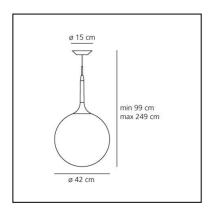


## Castore suspension 42

Michele De Lucchi Huub Ubbens



IP20 ≟ 🔣 🔠 @ C € • Dimmerable: +**0**-



### LUMINAIRE

- Watt: **21W**
- Voltage: 220V-240V
- Delivered lumen output: 2218lm
- Efficiency: 90%
- Efficacy: 105.63lm/W
- CRI: **80**

### Notes

Adjustment of the luminous intensity only with dimmable bulbs.

### DESCRIPTION

The spherical diffuser design is enhanced by a removablefitting and tapering luminous stem, that makes a sweet transition from the strong diffuser light to the blind lamp structure area. Ceiling rose and stem in thermoplastic resin, blown glass diffuser.

### FEATURES

- Product Code: **1051010A**
- Colour: White
- Installation: Suspension
- Material: Blown glass, polycarbonate
- Series: Design Collection
- Environment: Indoor
- Area contract: Hospitality, Retail, Residential
- Emission: Diffused
- design by: Michele De Lucchi, Huub Ubbens

### DIMENSIONS

- Height: 990 mm
- Diameter: **420 mm**
- Base Diameter: **150 mm**
- Max Height from ceiling: 2490 mm
- Glow Wire Test: **750°**

- Category: LED RETROFIT
- Number: **1**
- Socket: **E27**

